Close coupled Doc M toilet pack, steel, exposed fixings



Product details

| Warranty: | See individual products | |
|-------------------------|----------------------------|--|
| Maximum load: | d: See individual products | |
| Doc M compliant: | Yes | |
| Suitable for wet areas: | No | |

Features

- Complies with Part M of the Building Regulations
- Inlet valve and syphon Reg 4 Certified (WRAS, NSF, Kiwa, etc.)
- Hygienic rimless pan with robust dedicated seat
- Optional TMV3 Valve (F20-CCTX-MSE-**)
- Optional Doc M push button (F20-CCPB-MSE-**)
- Universal suitable for left or right-handed transfer
- Simple one box solution

Finish options



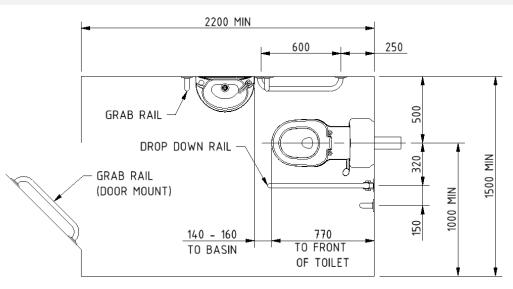
| Product description | Product code |
|--|-----------------|
| Close coupled Doc M toilet pack, steel, exposed fixings | F20-CCXX-MSE-** |
| Close coupled Doc M toilet pack, steel, exposed fixings, TMV3 valve | F20-CCTX-MSE-** |
| Close coupled Doc M toilet pack, steel, exposed fixings, push button | F20-CCPB-MSE-** |

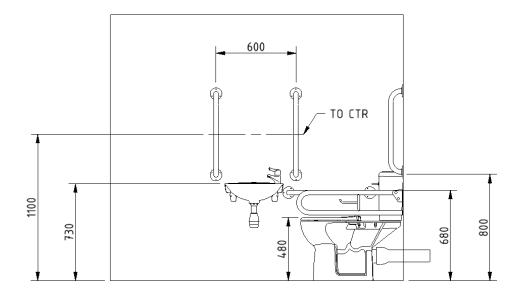
Replace ** with finish option code above e.g., F20-CCXX-MSE-DB

Pack contents

- 5 x 600mm coated steel grab rails with exposed fixings
- 1 x 800mm coated steel hinged support rail with toilet roll holder
- 1 x Close coupled rimless Doc M projection pan
- 1 x Close coupled cistern with fittings and Doc M spatula lever (optional Doc M push button F20-CCPB-MSE-** only)
- 1 x Ring only toilet seat
- 1 x Two tap hole basin
- 1 x Sequential basin mixer tap
- 1 x Tap hole stopper
- 1 x Basin waste
- 1 x TMV3 Valve (F20-CCTX-MSE-** only)

Dimensions (mm)





Disclaimer

NYMAS Group makes every effort to ensure that the information provided on this data sheet is correct. However, we cannot guarantee this, and accept no liability for any information or advice given on this data sheet.

Close coupled rimless Doc M pan



| Warranty: | Lifetime |
|------------------|----------|
| Maximum load: | 400 kg |
| Doc M compliant: | Yes |

Suitable for wet areas: Yes

Features

Product details

- Extended projection to comply with Part M of the Building Regulations
- Rimless design for ease of cleaning
- Comfort height to allow easier side transfer from wheelchair
- UKCA & CE compliant
- Ceramic body

Finish options



White RAL 9016

Product description

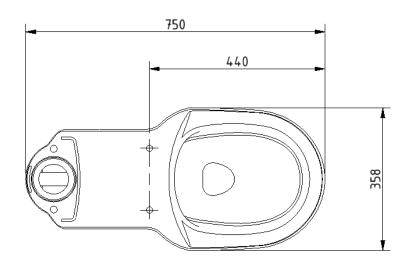
Close coupled rimless Doc M pan

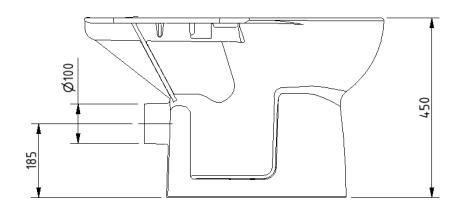
Product code

NY01-PANCC02-WH

Disclaimer

Dimensions (mm)





Close coupled minimal cistern tank



| Warranty: | Lifetime |
|-------------------------|----------|
| Max rated load: | n/a |
| Doc M compliant: | Yes |
| Suitable for wet areas: | Yes |

Features

- Modern minimal design
- Complies with Part M of the Building Regulations
- UKCA & CE compliant
- Suitable for front lever
- Bottom inlet
- Universal either left or right handed
- Lockable lid option

Finish options



White RAL 9016

Product description

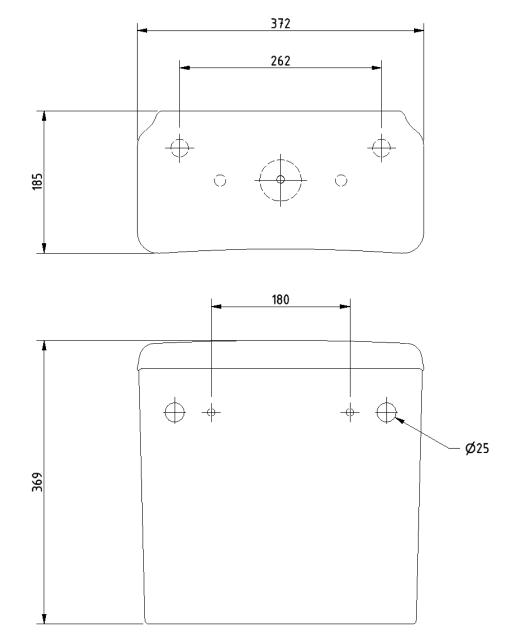
Minimal close coupled cistern, white Minimal close coupled cistern with lockable lid, white

Product code

BWCISTCC-SAN BWCISTCC/LC-SAN

Disclaimer

Dimensions (mm)



Cistern fitting pack for close coupled rimless pan



| Prod | uct | detai | ls |
|------|-----|-------|----|
| 1100 | ucc | actai | 13 |

| Warranty: | 2 years |
|-------------------------|---------|
| Max rated load: | n/a |
| Doc M compliant: | Yes |
| Suitable for wet areas: | Yes |

Features

- Inlet valve and syphon Reg 4 Certified (WRAS, NSF, Kiwa, etc.)
- Can provide both full and half flush
- Doc M spatula lever to provide easy operation for users with limited dexterity
- 6 litre flush

| Product description | Product code |
|--|--------------|
| Cistern fitting pack for close coupled rimless pan, includes lever and basin waste | SANCCPK-4 |

Pack contents

- 1 x Inlet valve
- 1 x Syphon
- 1 x Doc M spatula lever
- 2 x Cistern blanking plugs
- 1 x Close coupled fixing bolts
- 1 x Tap hole stopper
- 1 x Basin waste

Disclaimer

NYMAS Group makes every effort to ensure that the information provided on this data sheet is correct. However, we cannot guarantee this, and accept no liability for any information or advice given on this data sheet.

NYMAS $G R \cap \bigcup P$ +44(0)1642 710 719 | sales@nymas.co.uk

Ring only toilet seat



Product details

| Warranty: | 2 years |
|-------------------------|---------|
| Maximum load: | n/a |
| Doc M compliant: | Yes |
| Suitable for wet areas: | Yes |

Features

- Complies with Part M of the Building Regulations •
- Anti-bacterial, strong and durable seat •
- Ergonomic and comfortable shape •
- Dedicated moulded buffers for best stability
- Strong stainless steel hinge •
- Fits pan NY01-PANCC02-WH (Only compatible with • this pan)

Finish options



DG Dark grey



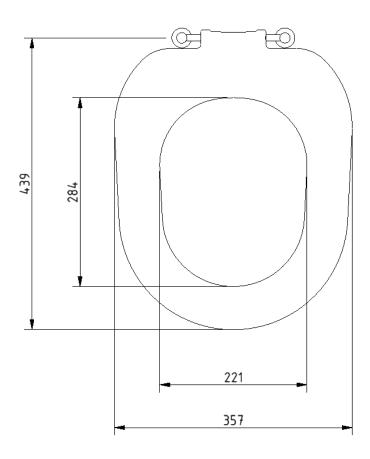


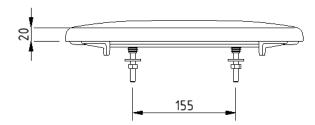
RAL 9016

| Product description | Product code |
|---|----------------|
| | |
| Toilet seat, ring only, stainless steel hinge, dark blue (RAL 5011) | NY01-SEAT03-DB |
| Toilet seat, ring only, stainless steel hinge, dark grey (RAL 7016) | NY01-SEAT03-DG |
| Toilet seat, ring only, stainless steel hinge, grey (RAL 7005) | NY01-SEAT03-GY |
| Toilet seat, ring only, stainless steel hinge, white (RAL 9016) | NY01-SEAT03-WH |

Disclaimer

Dimensions (mm)





Compact Doc M basin



Product details

| Warranty: | Lifetime |
|-------------------------|----------|
| Max rated load: | n/a |
| Doc M compliant: | Yes |
| Suitable for wet areas: | Yes |

Features

- Two tap holes for left or right handed configuration
- Compact design to maximise space for a wheelchair user
- Complies with Part M of the Building Regulations
- No overflow

Does not come with wall fixings (P-000248-X00X)

Finish options



White RAL 9016

Product description

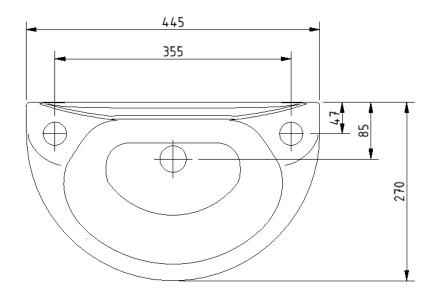
Compact Doc M basin, two tap holes, no overflow, white

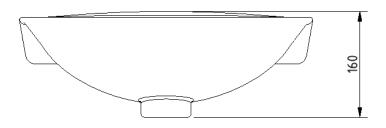
Product code

NY01-SW-00120-WH

Disclaimer

Dimensions (mm)





Polished chrome sequential basin mixer tap



| Product details | |
|---|--------------------------|
| Warranty: | 2 years |
| Max rated load: | n/a |
| Doc M compliant: | Yes |
| Suitable for wet areas: | Yes |
| Flexi tap tail connection (to tap body): | M10 Thread |
| Flexi tap tail (onward connection): | 3/4 Inch Diameter Thread |

Features

- Reg 4 Certified (WRAS, NSF, Kiwa, etc.)
- Easy operation for users with limited dexterity
- Cold start

Finish options



Product description

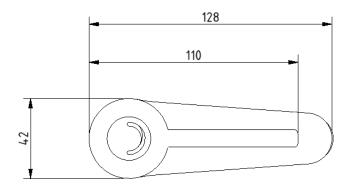
Sequential basin mixer tap, polished chrome

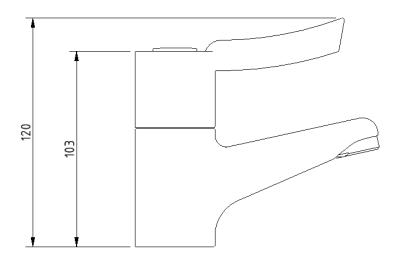
Product code

BPLMON

Disclaimer

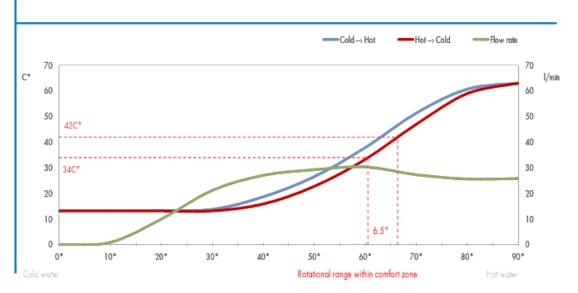
Dimensions (mm)







FLOW RATE & HYSTERESIS CURVES



Round flange steel grab rail with exposed fixings, 35mm diameter tube

| | | | Product details | |
|--|------------------------|-----------------------------|--|--------------|
| | | | Warranty: | 2 years |
| | | Max rated load: | 200 kg | |
| | | | Doc M compliant: | Yes |
| | | Suitable for wet areas: | No | |
| | | | Features | |
| | | | Complies with Part M of the Building Regulations Robust steel construction Durable epoxy polyester coated finish | |
| Finish options | | | | |
| WH White RAL 9016 | Dark blue RAL 5011 | DG Dark grey RAL 7016 | Grey RAL 7005 | |
| Product descriptio | n | | | Product code |
| Round flange grab ra | il steel exposed fivin | as 35mm diameter | 305mm | GR-12/35/** |
| Round flange grab rail, steel, exposed fixings, 35mm diameter, 305mm Round flange grab rail, steel, exposed fixings, 35mm diameter, 455mm | | | | GR-12/55/** |
| Round flange grab rai | GR-24/35/** | | | |
| Round flange grab ra | | - | | GR-36/35/** |

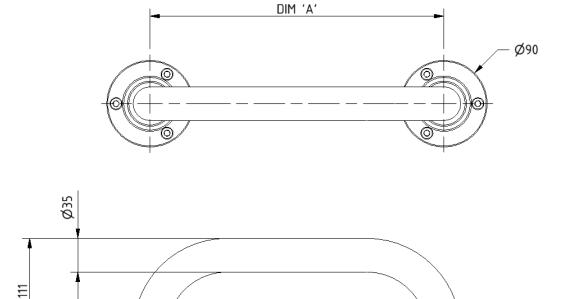
Replace ** with finish option code above e.g., GR-18/35/DB

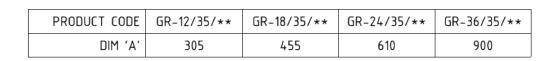
Note: GR-12/35 is only available in WH finish

Disclaimer

76

Dimensions (mm)





Lift and lock steel hinged support rail with toilet roll holder



Product details

| Warranty: | 2 years |
|-------------------------|--------------------------|
| Max rated load: | 115 kg |
| Doc M compliant: | Yes (800mm variant only) |
| Suitable for wet areas: | No |

Features

- Lift and lock folding mechanism
- Integral toilet roll holder
- Robust steel construction
- Durable epoxy polyester coating
- Complies with Part M of the Building Regulations (800mm variant only)

Finish options



DB Dark blue RAL 5011



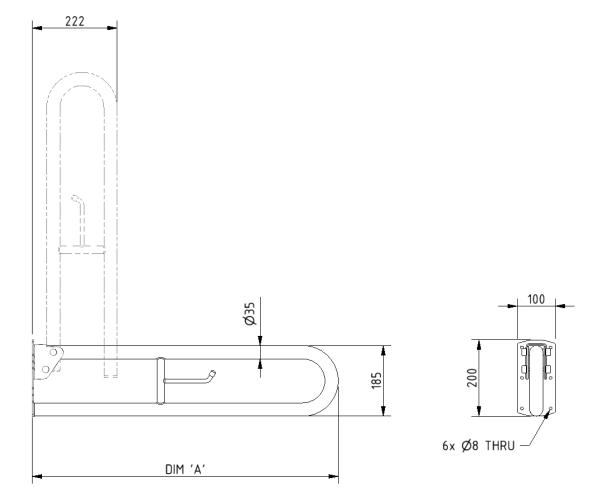


| Product description | Product code |
|--|--------------|
| Trombone lift and lock hinged support rail, steel, toilet roll holder, 550mm | 112055/** |
| Trombone lift and lock hinged support rail, steel, toilet roll holder, 800mm | DDGR-B/** |

Replace ** with finish option code above e.g., DDGR-B/DB

Disclaimer

Dimensions (mm)



| PRODUCT CODE | 112055/** | DDGR-B/** |
|--------------|-----------|-----------|
| DIM 'A' | 550 | 800 |

TMV3 inline thermostatic mixing valve



Product details

| Warranty: | 2 years |
|-------------------------|---------|
| Max rated load: | n/a |
| Doc M compliant: | Yes |
| Suitable for wet areas: | Yes |

Features

- TMV3 approved & Reg 4 Certified (WRAS, NSF, Kiwa, etc.)
- Complies with Part M of the Building Regulations
- Building Regulations Part G compliant
- Highly resistant to scaling
- Anti-tamper proof head

Finish options



Polished chrome

Product description

TMV3 inline thermostatic mixing valve - 15mm

Product code

BPLTMV

Disclaimer

Dimensions (mm)

